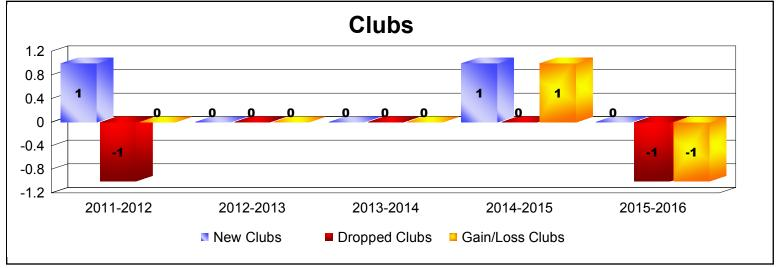
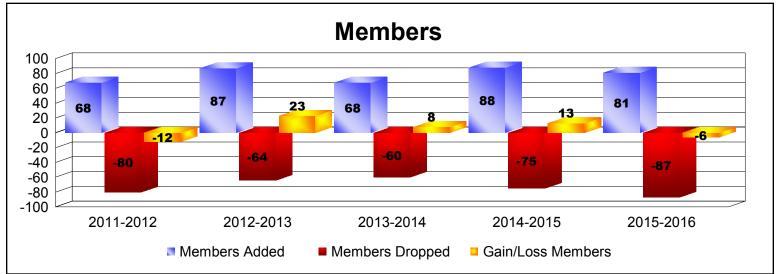
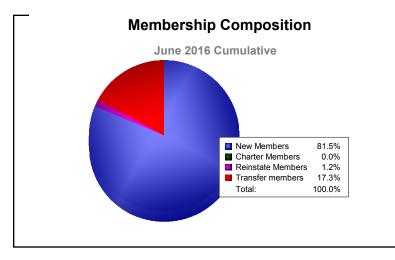
District 111SW

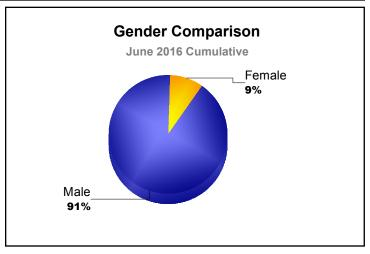
As of June 2016 Cumulative

Year	New Clubs	Dropped Clubs	Gain/ Loss Clubs	New Members	Charter Members	Reinstate Members	Transfer Members	Total Member Added	Total Members Dropped	Gain/ Loss Members
2011-2012	1	-1	0	42	20	2	4	68	-80	-12
2012-2013	0	0	0	77	0	2	8	87	-64	23
2013-2014	0	0	0	61	0	1	6	68	-60	8
2014-2015	1	0	1	55	30	0	3	88	-75	13
2015-2016	0	-1	-1	66	0	1	14	81	-87	-6
Average	0	0	0	60	10	1	7	78	-73	5









MBR0065 Page 1 of 1 9/15/2016 10:42:46AM